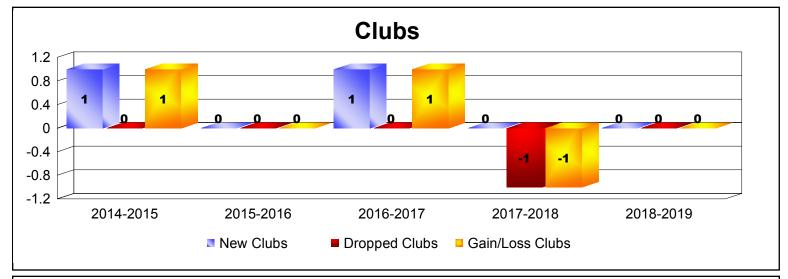
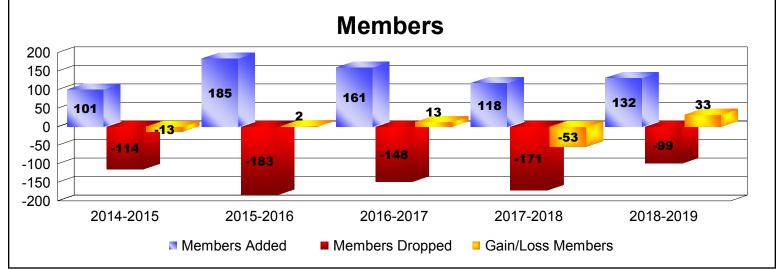
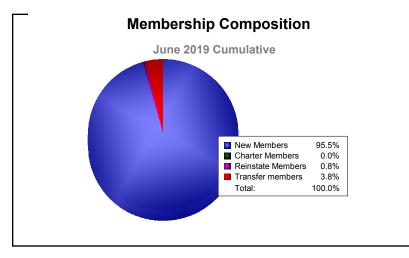
District 114 W

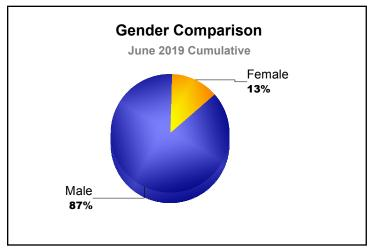
As of June 2019 Cumulative

Year	New Clubs	Dropped Clubs	Gain/ Loss Clubs	New Members	Charter Members	Reinstate Members	Transfer Members	Total Member Added	Total Members Dropped	Gain/ Loss Members
2014-2015	1	0	1	75	21	2	3	101	-114	-13
2015-2016	0	0	0	177	0	0	8	185	-183	2
2016-2017	1	0	1	124	30	1	6	161	-148	13
2017-2018	0	-1	-1	104	0	2	12	118	-171	-53
2018-2019	0	0	0	126	0	1	5	132	-99	33
Average	0	0	0	121	10	1	7	139	-143	-4









MBR0065 Page 1 of 1 10/3/2019 3:08:23PM